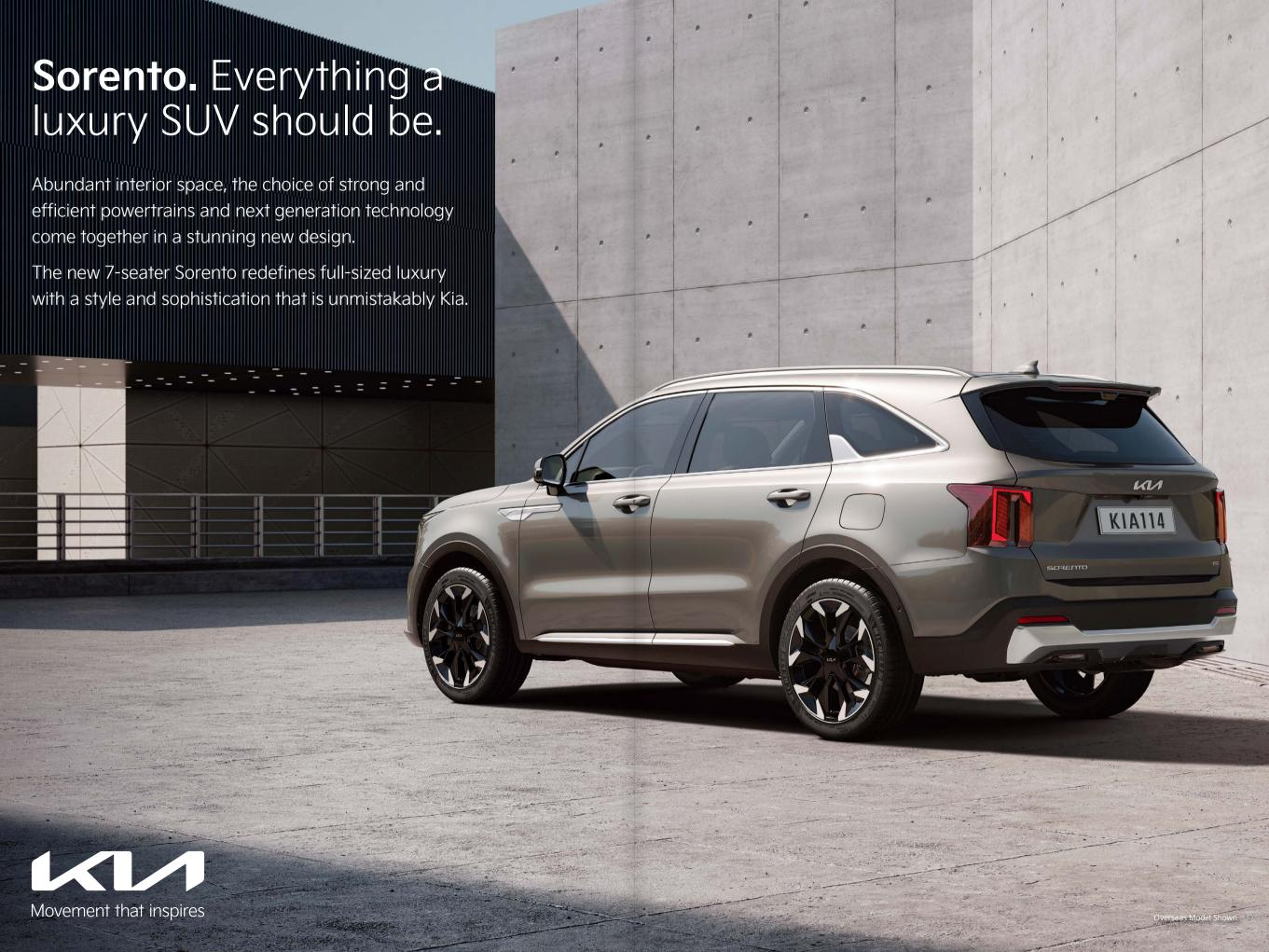
Kia Sorento Diesel / HEV / PHEV

Movement that inspires **KIA114**

AUGUST 2024

Overseas Model Shown



To the power of three.

Sorento gives you the choice of three advanced powertrains, each offering spirited performance and strong towing, combined with outstanding economy.

The-new Sorento HEV/PHEV is the first model in Kia New Zealand's line-up to offer future-proof engine technology at the current highest emissions standard (EU6e) that ensures maximum driving pleasure while contributing to the brand's commitment to a cleaner future. Now you can improve your engine's emissions without sacrificing the drive experience.

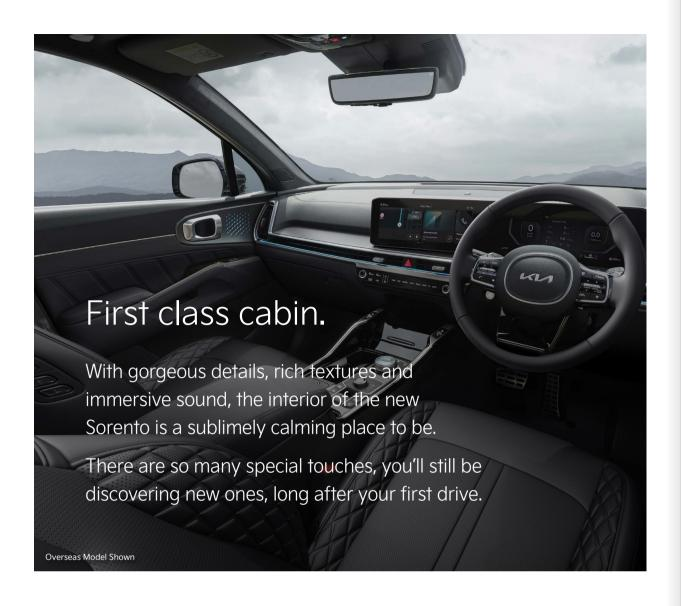
The Sorento Plug-in Hybrid (PHEV) gives you up to 55kms* of pure electric driving with the electric motor and 1.6-litre turbo-charged petrol engine combining to produce up to 186kW of power and 367Nm of torque.

The Sorento Hybrid (HEV) pairs the same petrol engine with a 1.5kWh battery and 44.2kW electric motor producing 158kW of combined power and 367Nm of torque.

The Sorento Diesel is the towing monster of the trio, generating 148kW and a huge 440Nm of torque with a 2.2L CRDi turbo diesel engine. Matched to an 8-Speed, Dual Clutch Transmission with Shift-By-Wire and Active AWD, the Diesel Sorento models perform with authority, both on and off road.









3-stage heated front seats* and 3-stage ventilated front seats** with dual zone comfort control. Ventilated & heated 1st row seats and heated outer 2nd row seats available in Water and Premium models. With smart temperature comfort control, the Sorento automatically switches on the driver's heated seat and steering wheel^ or ventilated seat if there's a big difference between the climate controls and the actual cabin temperature.





So accommodating.

Generous legroom and luxuriously supportive seating allow up to seven people to travel in complete comfort.

Stretch out and enjoy the journey, knowing you'll be completely refreshed and relaxed when you reach your destination.

Premium and Water Sorento models feature a 14-way power driver's seat, with 4-way lumbar support, cushion extension & 2-position memory plus a 10-way power front passenger seat.

^{*}Available on Earth, Water, EX, Deluxe and Premium models.

^{**}Available on Water and Premium models

[^]Heated steering wheel available on EX, Deluxe, Premium and Water (HEV & PHEV) grades.

Technology in harmony.

Technology works best when you barely notice it.
That's the beauty of the new Sorento with a host of intuitive systems working behind the scenes to make driving effortlessly enjoyable.



Ahead of the curve.


The panoramic, curved display integrates two 12.3" screens*, providing driving information, navigation and infotainment in an immersive driver experience. The infotainment touchscreen is completely customisable, so you can set it just the way you like it.

Automatically switch between climate and infotainment functions using the same set of controls.



With multiple USB ports and a wireless charging pad in the centre console of Deluxe, Premium, Earth and Water models, everyone can stay charged and connected.





Smart power tailgate.


With the hands-free smart power tailgate*, walk up to your Sorento, simple stand behind it for three seconds for the tailgate to open automatically. The smart power tailgate is customisable so you can pick the best height and speed at which it opens.

*Deluxe, Premium and Water models only.

Deluxe, Premium and Water models only.

The safest place to be.

From the open road to easing into a park, the Sorento's Advanced Driver Assistance System (ADAS) is constantly working to protect you and your passengers.




Smart Cruise Control helps you maintain a safe distance from the vehicle ahead. If the vehicle ahead stops the Sorento will reduce the effects of a collision.



Lane Follow Assist helps you stay safely in the centre of your lane.



Blind spot Collision Avoidance Assist warns you if there is a risk of collision with a rear side vehicle in the blind spot while changing lanes.



Parking Collision Avoidance Assists - Reverse (PCA) provides a warning if there is a risk of collision with a rear object while reversing. It automatically assists with emergency braking if the risk of collision increases after the warning*.



Make it safely to all destinations with **Forward Collision-Avoidance Assist**. Using radar and camera data, the Sorento will sense the potential for a collision with a pedestrian, car or cyclist ahead and apply emergency braking to avoid or reduce the effects of a collision.



Surround View Monitor displays a variety of views of the situation around the vehicle for safe parking*.

Details make the difference.



Instrument cluster
(4.2" Colour LCD Type: LX+ & Light grades)
(12.3" Colour LCD Type: EX, Deluxe, Premium, Earth & Water grades)



12-speaker Bose® premium sound system (Deluxe, Premium & Water grades)



3rd Row A/C Fan Control & Vents (EX, Deluxe, Premium, Earth & Water grades)



2nd row one-touch walk-in system



Integrated Driver's Seat Memory System (Premium & Water grades)



Seatback USB chargers (EX, Deluxe, Premium & Water grades)

Colours.



Silky Silver



Snow White Pearl Sto



Steel Gray



Cityscape Green



Interstellar Gray



Aurora Black Pearl



Mineral Blue

Wheels.



17-inch alloy Hybrid 2WD Light, Hybrid AWD Earth



18-inch alloy LX+ & EX



19-inch alloyDeluxe, Hybrid AWD Water,
PHEV Earth & Water



20-inch alloy Premium

Specifications.

Sorento Diesel / HEV / PHEV

Specifications ke	ey:
-------------------	-----

● = included

- = not included

	DIESEL AWD		SEL AWD		HYBRID 2WD	HYBRID AWD		PLUG-IN HYBRID AV				
	LX+	EX	DELUXE	PREMIUM	LIGHT	EARTH	WATER	EARTH	WATER			
MECHANICAL		`							,			
Engine	5	SmartStream In-line 4	Cyl. 2.2CRDi (Turbo Die	sel)	1.6L-T GDI Petrol Turbocharged							
Displacement (cc)		2	,151cc		1,598cc							
Compression Ratio		1	6.0 : 1				10.5 : 1					
Max. Power (kW @ rpm)		148 kW	@ 3,800rpm				118 kW @ 5,500rpm					
Max. Torque (Nm @ rpm)		440 Nm @ 1	1,750 - 2,750rpm		265 Nm @ 1,500 - 3,500rpm							
Fuel Consumption (L/100km) - 3P-WLTP Combined*		7.0L	/ 100km				-					
CO2 Emissions (g/km) - 3P-WLTP Combined*		184g	/ km CO ₂				-					
HYBRID SYSTEM	,											
Hybrid Type	-	-	-	-		Parallel (Tra	nsmission Mounted El	ectric Device)				
Electric Motor Type	-	-	-	-		Perman	ent Magnet Synchrono	ous Motor				
Fuel Economy - 3P-WLTP Combined*	-	-	-	-	5.5L / 100km	5.6L /	100km	1.5L / 100km				
CO₂ Emissions - 3P-WLTP Combined*	-	-	-	-	124g / km	127	g / km	34g	/ km			
Maximum Power - electric motor only	-	-	-	-	·	44.2 kW		66.9 kW				
Maximum Torque - electric motor only	-	-	-	-		264 Nm		304 Nm				
Battery Type	-	-	-	-		Lithium-lon		Lithium-lon				
Battery Energy	-	-	-	-		1.5 kWh		13.8 kWh				
Maximum Range in EV Mode**	-	-	-	-		-		55km				
Maximum Power - combined	-	-	-	-		186	186 kW					
Maximum Torque - combined	-	-	-	-		367 Nm						
TRANSMISSION	,	,										
Gearbox		8 Speed Dual Clutch	Transmission (Wet-Typ	e)	6 Speed Automatic (Torque Converter)							
Shift Controller Type		E-Shift Dial	(Shift-By-Wire)		E-Shift Dial (Shift-By-Wire)							
Drivetrain		Act	ive AWD		Front Wheel Drive		Activ	e AWD				
SUSPENSION	'				1							
Front Suspension		McPh	erson Strut		McPherson Strut							
Rear Suspension		Мі	ulti-link		Multi-link							
WHEELS & TYRES	,											
Tyres/Wheels	235,	/60 R18	235/55 R19	255/45 R20	235/65 R17	235/65 R17	235/55 R19	235/55 R19	235/55 R1			
Wheels Size / Type	18'	" Alloy	19" Alloy	20" Alloy	17" Alloy	17" Alloy	19" Alloy	19" Alloy	19" Alloy			
Tyre Pressure Monitoring System (TPMS)	•	•	•	•	•	•	•	•	•			
Spare Wheel Type		Full	Size Alloy				Full Size Alloy					
Braking System		325mm Ventilated Front and Rear Discs					325mm Ventilated Front and Rear Discs					
Electronic Parking Brake with Auto Hold	•	•	•	•	•	•	•	•	•			
STEERING								,				
Steering System	Rac	ck-mounted Motor Dri	ven Power Steering (R-I	MDPS)	Rack-mounted Motor Driven Power Steering (R-MDPS)							
Drive Mode Select System	•	•	•	•	•	• •		•	•			
Terrain Mode Select	•	•	•	•	-	•	•	•	•			
Minimum Turning Radius			5.8m				5.8m					

Specifications key:

- = included
- = not included

		DIESE	L AWD		HYBRID 2WD	HYBRI	D AWD	PLUG-IN HYBRID AWD		
	LX+	EX	DELUXE	PREMIUM	LIGHT	EARTH	WATER	EARTH	WATER	
STEERING CONTINUED			·	1				'	'	
Steering Wheel Adjustment		Tilt and t	telescopic		Tilt and telescopic					
SAFETY FEATURES**	,									
Safety Rating		5★ ANCAP Safety F	Rating (2020 Stamp)			5★ ANC	AP Safety Rating (2020	O Stamp)		
Anti-lock Braking System (ABS)	•	•	•	•	•	•	•	•	•	
Electronic Stability Control (ESC) with TCS	•	•	•	•	•	•	•	•	•	
Vehicle Stability Management (VSM)	•	•	•	•	•	•	•	•	•	
Multi Collision Brake (MCB)	•	•	•	•	•	•	•	•	•	
Trailer Stability Assist (TSA)	•	•	•	•	•	•	•	•	•	
Hill Start Assist Control (HAC)	•	•	•	•	•	•	•	•	•	
Downhill Brake Control (DBC)	•	•	•	•	•	•	•	•	•	
Emergency Stop Signal (ESS)	•	•	•	•	•	•	•	•	•	
Forward Collision Avoidance Assist - Car/Pedestrian/Cyclist/Junction	•	•	•	•	•	•	•	•	•	
Blind Spot Collision Avoidance Assist (BCA)	•	•	•	•	•	•	•	•	•	
Rear Cross Traffic Collision Avoidance Assist (RCCA)	•	•	•	•	•	•	•	•	•	
Lane Keep Assist System (LKAS)	•	•	•	•	•	•	•	•	•	
Lane Follow Assist (LFA)	•	•	•	•	•	•	•	•	•	
Blind Spot View Monitor (BVM)	-	•	•	•	-	-	•	-	•	
Parking Collision Avoidance Assist - Reverse (PCA)	-	•	•	•	-	-	•	-	•	
Driver Attention Alert (DAA+)	•	•	•	•	•	•	•	•	•	
Manual Speed Limit Assist (MSLA)	•	•	•	•	•	•	•	•	•	
Intelligent Speed Limit Assist (ISLA)	•	•	•	•	-	-	-	-	-	
Smart High Beam Assist (HBA)	•	•	•	•	•	•	•	•	•	
Front driver and Passenger Airbags	•	•	•	•	•	•	•	•	•	
Front Side Airbags	•	•	•	•	•	•	•	•	•	
Curtain Airbags (1st and 2nd row)	•	•	•	•	•	•	•	•	•	
Front Centre Side Airbag	•	•	•	•	•	•	•	•	•	
Front Seat Pretensions with Load Limiters	•	•	•	•	•	•	•	•	•	
3-Point ELR Seatbelts on all seats	•	•	•	•	•	•	•	•	•	
Seatbelt Reminders for all seats	•	•	•	•	•	•	•	•	•	
Child Restraint Anchorage Points		5 x Top Tethe	er & 4 x ISOFIX			4	x Top Tether & 4 x ISOI	FIX		
Safe Exit Warning (SEW)	•	•	•	•	•	•	•	•	•	
Safe Exit Assist (SEA)	-	-	-	•	-	-	•	-	•	
Rear Seat Occupant Alert	•	•	•	•	•	•	•	•	•	
Speed Sensing Auto Door Lock	•	•	•	•	•	•	•	•	•	
Impact Sensing Auto Door Unlock	•	•	•	•	•	•	•	•	•	
Child Safety Rear Door Locks	•	•	•	•	•	•	•	•	•	
Power Child Safety Lock (Auto)	-	-	-	•	-	-	•	-	•	
Engine Immobiliser	•	•	•	•	•	•	•	•	•	

Specifications key:

- = included
- = not included

		DIESI	EL AWD		HYBRID 2WD	НҮВГ	RID AWD	PLUG-IN HYBRID AWD		
	LX+	EX	DELUXE	PREMIUM	LIGHT	LIGHT EARTH		EARTH	WATER	
SAFETY FEATURES** CONTINUED									I .	
Parking Sensors	Front & Rear		Front , Side & Rear		Front & Rear	Front & Rear	Front, Side & Rear	Front & Rear	Front, Side & Rea	
Rearview Camera with Dynamic Guidelines	•	-	-	-	•	•	-	•	-	
Surround View Monitor with Dynamic Guidelines	-	•	•	•	-	-	•	-	•	
EXTERIOR FEATURES										
LED Front Headlights (MFR Type)	•	•	•	-	•	•	-	•	-	
LED small cube projection Front Headlights	-	-	-	•	-	-	•	-	•	
Auto Light Control	•	•	•	•	•	•	•	•	•	
LED Rear Combination Lights	Bulb		•	•	Bu	ılb	•	Bulb	•	
LED Daytime Running Lights	•	•	•	•	•	•	•	•	•	
LED Front & Rear Fog Lights	•	•	•	•	•	•	•	•	•	
Rear Spoiler with LED High Mounted Stop Light	•	•	•	•	•	•	•	•	•	
Panoramic Power Sunroof	-	-	-	•	-	-	•	-	•	
Roof Rails	•	•	•	•	•	•	•	•	•	
Electrically Adjustable, Heated and Folding Outside Mirrors	•	•	•	•	•	•	•	•	•	
Body Coloured Outside Mirror with LED Side Indicators	•	•	•	•	•	•	•	•	•	
Satin Chrome Coloured Exterior Door Handles	•	•	•	•	•	•	•	•	•	
Glossy Black Radiator Grille Finish	-	•	•	•	-	•	•	•	•	
Front and Rear Mudguards	•	•	•	•	•	•	•	•	•	
Chrome Finish Skid Plate (Front and Rear)	-	•	•	•	-	-	•	-	•	
Chrome Coating Exterior Door Garnish	•	•	•	•	•	•	•	•	•	
Satin Chrome Window Beltline	•	•	•	•	•	•	•	•	•	
Acoustic Film (Windshield)	•	•	•	•	•	•	•	•	•	
Solar Glass (Windshield & Front Door)	•	•	•	•	-	•	•	•	•	
Privacy Glass (Rear Windows & Tailgate)	-	•	•	•	-	•	•	•	•	
Aero Blade Front Wipers	-	•	•	•	•	•	•	•	•	
Rear Wiper (Hidden type)	•	•	•	•	•	•	•	•	•	
INTERIOR FEATURES										
Seating Configuration		7 5	Seats				7 Seats			
Interior Seat Trim***	Cloth	Le	ather	Nappa Leather	Cloth	Leather	Nappa Leather	Leather	Nappa Leather	
Composite Leather Steering Wheel with Paddle shifters	•	•	•	•	•	•	•	•	•	
Heated Steering Wheel	-	•	•	•	-	-	•	-	•	
6-Way Manual Driver Seat Incl. Height Adjust (Pumping Device)	•	-	-	-	•	-	-	-	-	
6-Way Manual Front Passenger's Seat Incl. Height Adjust (Pumping Device)	•	•	-	-	•	•	-	•	-	
10-Way Power Driver's Seat (Incl. 2-Way Lumbar Support)	-	•	•	-	-	•	-	•	-	
14-Way Power Driver's Seat (Incl. 4-Way Lumbar Support and Cushion Extension)	-	-	-	•	-	-	•	-	•	
Memory Driver's Seat (2 Settings)	-	-	-	•	-	-	•	-	•	
10-way Power Front Passenger's Seat (Incl. 2-Way Lumbar Support)	-	-	•	•	-	-	•	-	•	
2nd Row Sliding Walk-In Device	•	•	•	•	•	•	•	•	•	

Specifications key:

- = included
- = not included

		DIES	EL AWD		HYBRID 2WD HYBRID AWD			PLUG-IN HYBRID AWD	
	LX+	EX	DELUXE	PREMIUM	LIGHT	EARTH	WATER	EARTH	WATER
INTERIOR FEATURES CONTINUED									
Sliding & Reclining 2nd Row Seats (60:40)	•	•	•	•	•	•	•	•	•
One-Touch Remote Folding 2nd Row Seats	•	•	•	•	•	•	•	•	•
2nd Row Centre Armrest	•	•	•	•	•	•	•	•	•
Front Seat Headrests Adjustment (Up/Down/Sliding)	•	•	•	•	•	•	•	•	•
Height Adjustable Headrests (All Seats)	•	•	•	•	•	•	•	•	•
Height Adjustable Front Seatbelts	•	•	•	•	•	•	•	•	•
3-Stage Heated Front Seats	-	•	•	•	-	•	•	•	•
2-Stage Heated Rear Seats (2nd Row Outer Seats)	-	-	-	•	-	-	•	-	•
3-Stage Ventilated Front Seats	-	-	-	•	-	-	•	-	•
Driver & Front Passenger Seat Back Panel With Pocket	•	-	-	-	•	-	-	-	-
Driver & Front Passenger Seat Back Panel With Pocket - Premium	-	•	•	•	-	•	•	•	•
Interior Mood Lighting	-	-	•	•	-	-	•	-	•
LED Interior Lights (Front & Rear)		Bulb		•	Bul	b	•	Bulb	•
Cloth A/B Pillar Cover	-	-	•	•	-	-	•	-	•
Alloy Pedals	-	-	•	•	-	-	•	-	•
nside Door Handle	Metal P	aint	IOI	Plating	Metal I	Paint	ION Plating	Metal Paint	ION Plat
Centre Fascia Trim	Metal P	aint	Ins	ert Film	Metal I	Paint	Insert Film	Metal Paint	Insert F
Luggage Screen	•	•	•	•	•	•	•	•	•
Luggage Net Hook	•	•	•	•	•	•	•	•	•
Under Floor Box	•	•	•	•	•	•	•	•	•
COMFORT & CONVENIENCE FEATURES							,		
1.2" Colour LCD Multifunction Instrument Cluster	•	-	-	-	•	-	-	-	-
2.3" Colour LCD Supervision Instrument Cluster	-	•	•	•	-	•	•	•	•
2.3" Satellite Navigation System	•	•	•	•	•	•	•	•	•
S Speaker Audio System	•	•	-	-	•	•	-	•	-
BOSE® Premium Sound System with 12 Speakers	-	-	•	•	-	-	•	-	•
Android Auto™ & Apple Carplay ™ ∞	•	•	•	•	•	•	•	•	•
Bluetooth® Multi-connection functionality^	•	•	•	•	•	•	•	•	•
Shark Fin Antenna	•	•	•	•	•	•	•	•	•
2x 12v Power Outlets (1x Behind Centre Console & 1x Cargo Area)	•	•	•	•	•	•	•	•	•
st row USB charger (2x Front Console)	•	•	•	•	•	•	•	•	•
nd row USB chargers (2x behind 1st row seats)	-	•	•	•	-	-	•	-	•
rd row USB Charger (Cargo area)	-	-	•	•	-	-	•	-	•
Vireless Phone Fast Charing (Qi)	-	-	•	•	-	•	•	•	•
lead-up Display (Windshield-type)	-	•	•	•	-	•	•	•	•
Steering Wheel Mounted Audio & Cruise Controls	•	•	•	•	•	•	•	•	•
Advanced Smart Cruise Control (ASCC)	•	•	•	•	•	•	•	•	•
Dual Zone Automatic Climate Control	•	•	•	•	•	•	•	•	•

Specifications key:

- = included
- = not included

		DIESEL AWD					HYBRID AWD		PLUG-IN HYBRID AWD		
	LX+	EX	DELUXE	PREMIUM	LIGHT	EARTH	WATER	EARTH	WATER		
COMFORT & CONVENIENCE FEATURES CONTINUED	1				'		1	1			
3rd Row fan control and vents	-	•	•	•	-	•	•	•	•		
2nd Row vents (behind centre console)	•	•	•	•	•	•	•	•	•		
Auto Window Defog System	•	•	•	•	•	•	•	•	•		
Smart Proximity Key with Interior Engine Start/Stop Button	•	•	•	•	•	•	•	•	•		
Remote Central Locking	•	•	•	•	•	•	•	•	•		
Front & Rear Power Windows	•	•	•	•	•	•	•	•	•		
Auto Up/Down Safety Windows	Drivers Only		All Windows		Drivers Only		All Wi	indows			
Electrochromic Rear View Mirror	•	•	•	•	•	•	•	•	•		
Low Washer Fluid Warning	•	•	•	•	•	•	•	•	•		
Sun Shade Blinds (2nd Row)	-	-	•	•	-	-	•	-	•		
Smart Power Tailgate (Height Adjustable)	-	-	•	•	-	-	•	-	•		
Sliding-Type Sun Visors with Illuminated Vanity Mirrors	•	•	•	•	•	•	•	•	•		
Rain Sensing Front Wipers	•	•	•	•	•	•	•	•	•		
DIMENSIONS											
Overall Length (mm)		4,8	315 mm		4,815 mm						
Overall Width (mm)		1,9	00 mm		1,900 mm						
Overall Height (mm)		1,700 (w	vith roof rails)		1,700 (with roof rails)						
Wheelbase (mm)		2,8	315 mm		2,815 mm						
Minimum Ground Clearance (mm)		17	76 mm		174 mm						
Tare Weight (kg)		1,926 kg					kg 2,003 kg 2,125 kg				
Cargo Capacity - 1st/2nd/3rd row (L, VDA)		1,996 L / 608 L / 179 L					1,996 L / 608 L / 179 L 1,988 L / 604 L / 175 L				
Fuel tank capacity (L)			67 L		67 L						
Towing Capacity - braked/unbraked (kg)		2,000	kg / 750 kg		1,650 kg / 750 kg 1,010				/ 750 kg		
Max. towball download (kg)		2	200kg				100kg				

DISCLAIME

Information contained herein is for comparative purposes only. Specifications are correct at time of printing and may vary to the above at any given time.

Specifications apply to 2024 (MY25) Sorento Diesel, HEV & PHEV models.. Kia New Zealand Limited reserves the right to discontinue or change the models, features, specifications, options, designs and prices of products referred to in this brochure without incurring any liabilitywhatsoever to any purchaser or prospective purchaser of any such products.

^{*} Fuel consumption figures shown are 3 Phase WLTP figures. Actual results achieved will differ according to operating conditions and driving style.

^{**} Safety technologies are supplemental systems and do not replace the need for the driver to exercise care and attention.

^{***} Leather appointed seats may comprise of genuine leather, and other man-made leather-like materials or a combination thereof.

 $[\]hat{\ }$ Not all smartphones / devices may be compatible with the vehicle's Bluetooth® and multimedia system.

 $[\]infty$ Apple CarPlayTM requires an iPhone 5 or later. It is recommended to always update your iPhone to the latest iOS release. Use the Apple Lightning \otimes cable provided with your phone, or an Apple-certified Lightning cable. Kia cannot guarantee continued compatibility.

[∞] Android Auto™ requires an Android phone with Android 5.0 Lollipop or higher. It is recommended to always update your phone to the latest OS release. Use the USB cable provided with your phone. Kia cannot guarantee continued compatibility.

Kia confidence goes further.

FOR I.C.E MODELS



FOR HEV/PHEV MODELS



All new Kia Passenger Vehicles come with an impressive 5-year/150,000km for I.C.E models or 7-year/150,000km for HEV/PHEVs (whichever comes first) Warranty Programme covering against manufacturing or assembly defects. This warranty programme is transferable between owners and emphasises our commitment to our customers.





A Roadside Assistance Programme for the duration of the Warranty Period is also offered on every Kia Sorento Diesel, HEV & PHEV at no cost. In the unlikely event that your Kia has broken down, help is only a call away and trained staff will be dispatched to your location. If a repair cannot be conducted on the spot, the vehicle will be towed free of charge to the nearest Kia dealer.

FOR HEV/PHEV MODELS



All new Kia vehicles that are powered by a high-voltage drive battery come with a 8-year/160,000 km (whichever comes first) warranty that covers components found in the drive battery case. In the event that your vehicle becomes immobile due to a high voltage battery or system failure, we'll cover the cost of the tow to the nearest authorised Kia dealer.

